





## May 2013

Top Domestic Destinations	]
Top International Destinations	2
Top Destinations by Demographics	3
Advance Bookings	4
Domestic Holiday Travel: 4th of July	5
International Holiday Travel: 4th of July	6







1.34%

5.65%

-2.16%

-0.06%

\$299.82

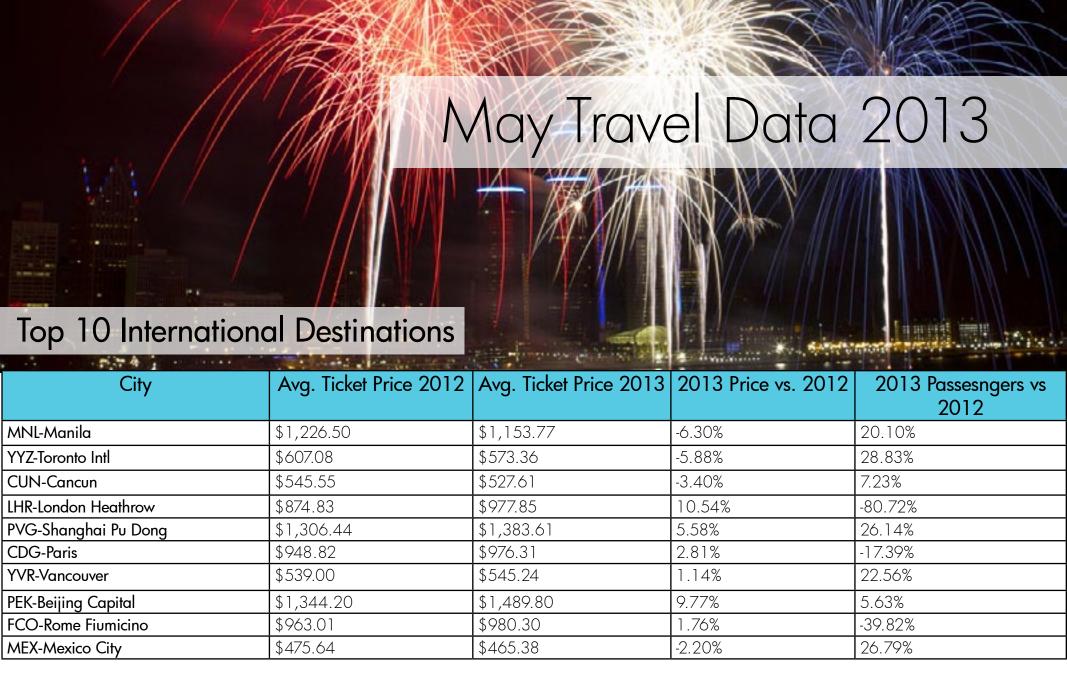
\$356.68

LGA-New York LaGuardia

ATL-Atlanta

\$295.81

\$336.52





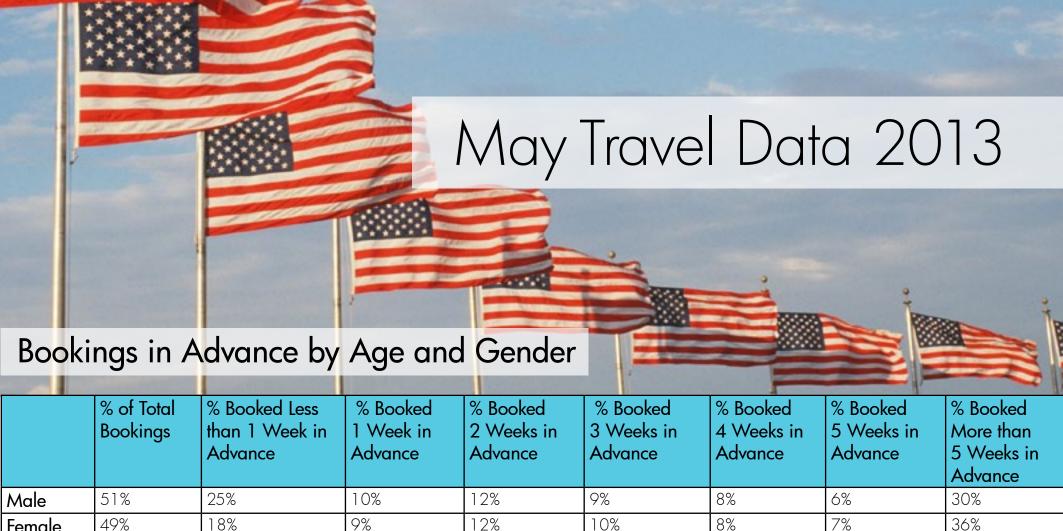
## May Travel Data 2013

Top 3 Destinations by Age

Age Group	Domestic	International
18 - 24	LAX-Los Angeles	PVG-Shanghai Pu Dong
	LAS-Las Vegas	PEK-Beijing Capital
	SFO-San Francisco	HKG-Hong Kong
25 - 34	LAX-Los Angeles	CUN-Cancun
	LAS-Las Vegas	MNL-Manila
	MIA-Miami	IST-Istanbul Ataturk

Age Group	Domestic	International	
35 - 44	LAS-Las Vegas	MNL-Manila	
	LAX-Los Angeles	CUN-Cancun	
	MCO-Orlando	MEX-Mexico City	
45+	LAX-Los Angeles	MNL-Manila	
	LAS-Las Vegas	CUN-Cancun	
	MCO-Orlando	LHR-London Heathrow	





	Bookings	than 1 Week in Advance	1 Week in Advance	2 Weeks in Advance	3 Weeks in Advance	4 Weeks in Advance		More than 5 Weeks in Advance
Male	51%	25%	10%	12%	9%	8%	6%	30%
Female	49%	18%	9%	12%	10%	8%	7%	36%
18 - 24	18%	21%	10%	12%	10%	8%	7%	32%
25 - 34	22%	23%	10%	12%	10%	8%	6%	31%
35 - 44	14%	27%	10%	12%	10%	8%	6%	27%
45+	46%	19%	9%	12%	10%	8%	7%	36%






City	Avg. Ticket Price 2012	Avg. Ticket Price 2013	2013 Price vs. 2012	2013 Passesngers vs 2012
LAX-Los Angeles	\$491.65	\$460.04	-6.87%	29.99%
MCO-Orlando	\$313.21	\$358.15	12.55%	38.34%
LAS-Las Vegas	\$381.33	\$402.23	5.19%	31.30%
ORD-Chicago OHare	\$499.80	\$453.19	-10.29%	40.59%
SFO-San Francisco	\$472.43	\$500.48	5.60%	37.37%
JFK-New York Kennedy	\$575.07	\$537.15	-7.06%	21.95%
SEA-Seattle/Tacoma	\$442.99	\$457.31	3.13%	23.72%
FLL-Ft Lauderdale	\$295.02	\$310.61	5.02%	33.84%
DEN-Denver	\$348.67	\$387.15	9.94%	17.39%
BOS-Boston Logan	\$393.92	\$418.99	5.98%	25.62%





City	Avg. Ticket Price 2012	Avg. Ticket Price 2013	2013 Price vs. 2012	2013 Passesngers vs 2012
CDG-Paris	\$1,072.91	\$998.62	-7.44%	37.84%
LHR-London Heathrow	\$1,001.12	\$1,290.10	22.40%	-83.52%
YYZ-Toronto Intl	\$735.47	\$666.20	-10.40%	46.37%
YVR-Vancouver	\$663.27	\$589.03	-12.60%	38.80%
MNL-Manila	\$1,455.02	\$1,450.55	-0.31%	45.30%
FCO-Rome Fiumicino	\$951.92	\$1,374.87	30.76%	25.81%
CUN-Cancun	\$577.62	\$594.62	2.86%	35.10%
YYC-Calgary	\$590.03	\$521.75	-13.09%	24.49%
ATH-Athens	\$1,175.91	\$939.99	-25.10%	36.36%
BCN-Barcelona	\$960.00	\$995.59	3.57%	13.85%





To register to receive the Inside Scoop on Travel Trends, e-mail traveler@cheapoair.com or follow us on Twitter and Facebook.

